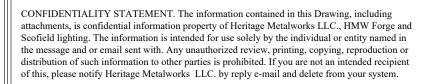
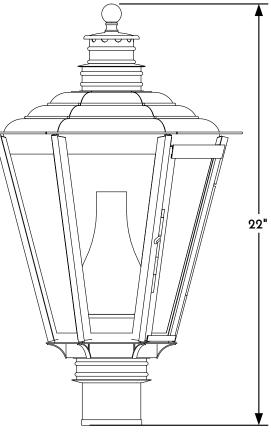
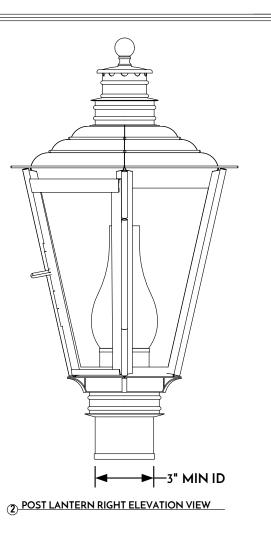
13 1/2" 11 3/4"

(4) POST LANTERN PLAN VIEW





1 POST LANTERN FRONT ELEVATION VIEW



- Coffic and SCOFFELD LIGHTING

NOTE: Items are hand made one at a time. There may be slight variations in measurement and tolerances when comparing to actual Cad drawing.



English Gas Post Lantern

Scofield Lighting

717P Small